BERMAD Fire Protection

Electrically Controlled

Deluge Valve

with €asyLock™ Manual Reset

Model: FP 400E-2M



400 Series

Typical Applications



Automatic spray or foam systems



Petrochemical facilities

Tunnels



Power plants & transformers



Flammable materials storage



Aviation & airports

Features and Benefits

- Latch open Closes upon local reset only
- One-piece molded elastomeric moving part No maintenance required
- Simple design Cost effective
- Obstacle-free full bore Uncompromising reliability
- Factory pre-assembled trim Out-of-box quality
- In-line serviceable Minimal down time

Optional Features

- Water motor alarm
- Alarm pressure-switch (code: P or P7)
- **Explosion-proof** for hazardous locations (code: 7/8/9)
- Seawater service (add FS as prefix to model)
- Hydraulic release
- Valve Position Single/Double Limit Switches



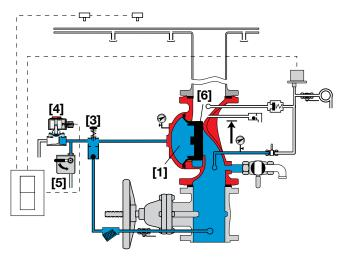
Model: FP 400E-2M

Operation

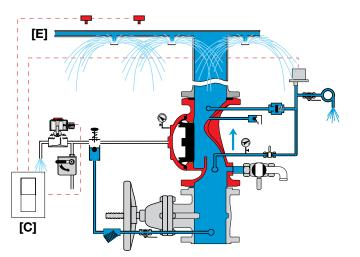
The BERMAD Model FP 400E-2M is suitable for systems that include electric fire detection and a piping system with a wide variety of open nozzles.

In the SET position, the line-pressure supplied to the main valve's control chamber **[1]** via the priming line **[2]** and through an EasyLock Manual Reset **[3]**, is trapped by the EasyLock internal check valve, by a closed 2-Way Solenoid Valve **[4]**, and by a closed Manual Emergency Release **[5]**. The trapped pressure holds the main valve's diaphragm and plug against the valve seat **[6]**, sealing it drip-tight and keeping the system piping dry.

Under FIRE or TEST conditions, an electric detection system **[E]**, through a control panel **[C]**, triggers the Solenoid Valve to open. Pressure is released from the control chamber by the opened Solenoid Valve, or the Manual Emergency Release. The EasyLock prevents line-pressure from entering the control chamber, allowing the main valve to latch open and water to flow into the system piping and to the alarm device.



Valve Closed (set position)



Valve Open (operating condition)

Engineer Specifications

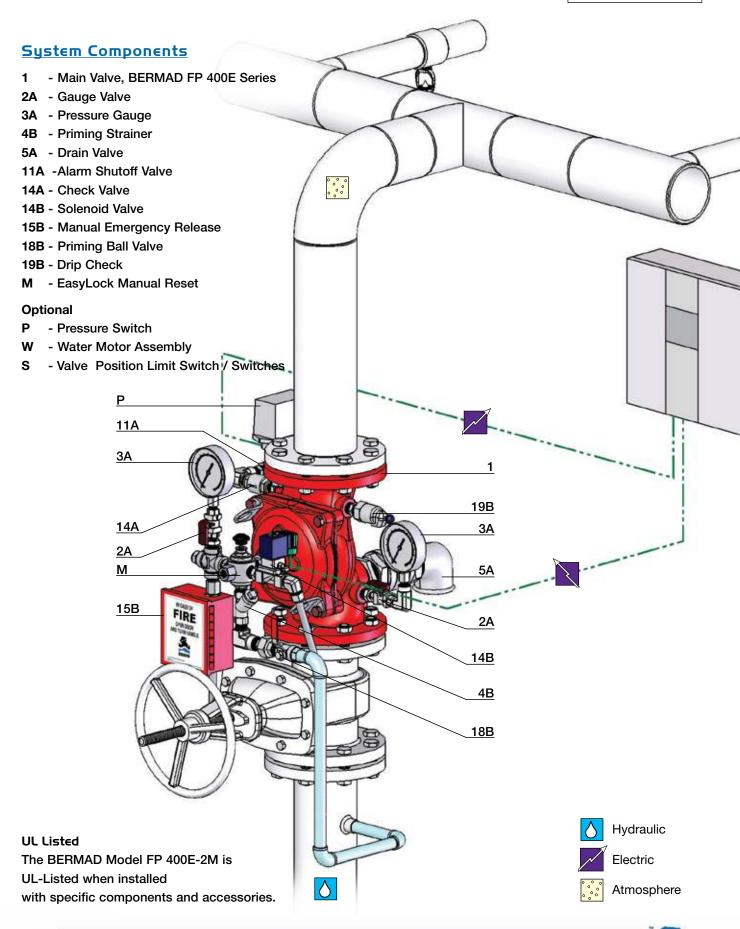
- The deluge valve shall be a UL-Listed, electrically controlled elastomeric type globe valve with a rolling-diaphragm.
- The valve shall have an unobstructed flow path with no stem guide or supporting ribs.
- Valve actuation shall be accomplished by a fully peripherally supported, one-piece balanced rolling-diaphragm, vulcanized with a rugged radial seal disk. The diaphragm assembly shall be the only moving part.
- The valve shall have a removable cover for quick in-line service, enabling all necessary inspection and servicing.
- The control trim materials shall consist of S.S.316 tubing and fittings, and plated brass accessories including local EasyLock Manual Reset, 2-way Solenoid Pilot Valve, Y strainer and Manual Emergency Release.
- The control trim shall be supplied as an assembly, pre-assembled and hydraulically tested at an ISO 9000 and 9001 certified factory.
- The Electrically Controlled Deluge Valve shall latch open in response to an electric signal. The valve shall reset to the closed position only upon local manual activation of the reset device.



BERMAD Fire Protection

Model: FP 400E-2M

400 Series

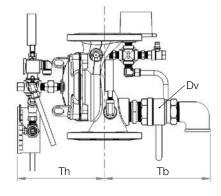


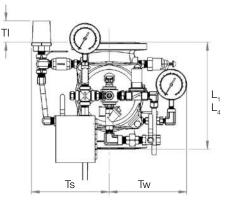
BERMAD Fire Protection

Model: FP 400E-2M

400 Series

Technical Data





Size		1½", 2"		21⁄2"		3"		4"		6"		8"		10"		12"	
		mm	inch	mm	inch	mm	inch	mm	inch	mm	inch	mm	inch	mm	inch	mm	inch
Dimensions	L ₁ ⁽¹⁾	205	81/16	205	81/16	257	101/8	320	125/8	415	165/16	500	1911/16	605	2313/16	725	28%16
	L ₄ ⁽²⁾	205	8 ¹ / ₁₆	N/A	N/A	250	9 ¹³ / ₁₆	320	125/8	415	165/16	500	1911/16	N/A	N/A	N/A	N/A
	TI	142	55/8	142	55/8	119	411/16	84	3 ⁵ / ₁₆	57	21/4	-	-	-	-	-	-
	Tw	228	9	220	8 11/16	243	9 ⁹ / ₁₆	253	10	312	12 ⁵ /16	326	12 ¹³ /16	346	135/8	391	15 ³ /8
	Ts	228	9	220	811/16	243	9 ⁹ / ₁₆	253	10	318	121/2	326	12 ¹³ /16	326	12 ¹³ /16	391	15 ³ /8
	Th	226	87/8	242	91⁄2	262	105/16	261	105/16	356	14	407	16	407	16	546	211/2
	Tb	278	1 0 ¹ / ₁₆	289	11 ³ /8	300	11 ¹³ / ₁₆	337	13¼	378	14 ⁷ /8	405	15 ¹⁵ /16	413	16 ¹ /4	473	185/8
	DvØ	3⁄4"		1½"		1½"		2"		2"		2"		2"		2"	

Notes:

1. L₁ is for flanged ANSI #150 and ISO PN16.

2. $L_{4}^{'}$ is for grooved end connections (Ductile Iron Only).

Connection Standard

- Flanged: ANSI B16.42 (Ductile Iron), B16.5 (Steel & Stainless Steel), B16.24 (Bronze)
- ISO PN16
- Grooved: ANSI/AWWA C606 for 2, 3, 4, 6 & 8"

Water Temperature

• 0.5 – 50°C (33 – 122°F)

Manufacturers Standard Materials

- Main valve body and cover
- Ductile Iron ASTM A-536
- Main valve internals
- Stainless Steel & Elastomer
- **Control Trim System**
- Brass control components/accessories
- Stainless Steel 316 tubing & fittings

Elastomers

- Nylon fabric reinforced polyisoprene NR Coating
- Electrostatic Powder Coating Red (RAL 3002)

Available Sizes

- 1½, 2, 2½, 3, 4, 6, 8, 10 & 12"
- UL-Listed for sizes $1\!\!\!/_2,\,2,\,2\!\!\!/_2,\,3,\,4,\,6,\,8\,\&\,10"$

Pressure Rating*

Max. working pressure: 250 psi (17 bar)
Pressure rating might be limited due to solenoid valve rating

Optional Materials Main valve body

- Carbon Steel ASTM A-216 WCB
- Stainless Steel 316
- Ni-Al-Bronze ASTM B-148

Control Trim

- Stainless Steel 316
- Monel[®] and Ni-Al-Bronze
- Hastalloy C-276
- Elastomers
- NBR
 - EPDM
 - Coating
 - High Build Epoxy Fusion-Bonded with UV Protection, Anti-Corrosion

Wet Pilot Line Elevation

4. Data is for envelope dimensions, specific component positioning may vary.

3. Provide adequate space around valve for maintenance.

When used, refer to "Wet Pilot Line Maximum Elevation Above Valve" chart, Model FP 400E-1M

Solenoid Pilot Valves Standard

- 2-Way Pilot Operated type
- Brass body
- Main valve closed when de-energized
- Enclosure: General purpose watertight,
- NEMA 4 and 4X / IP65, Class F
- Power: 24VDC, 8 watts
- UL Listed
- Options (see also ordering guide)
- Hazardous locations:
- Class I Division 1, Gr. A, B, C, D, T4 (code 7)
- ATEX, EEx em IIC T4 (code 8)
- ATEX, EEx d IIC T4/5 (code 9)
- Voltage: see ordering guide (voltage options)
- Stainless Steel 316 body material (code K)



bermadfire@bermad.com • www.bermad.com

The information herein is subject to change without notice. BERMAD shall not be held liable for any errors. All rights reserved. © Copyright by BERMAD. PE4PE-2M 11